
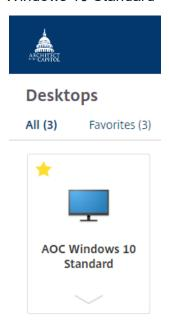
TeleWork - Bentley MicroStation and Bluebeam

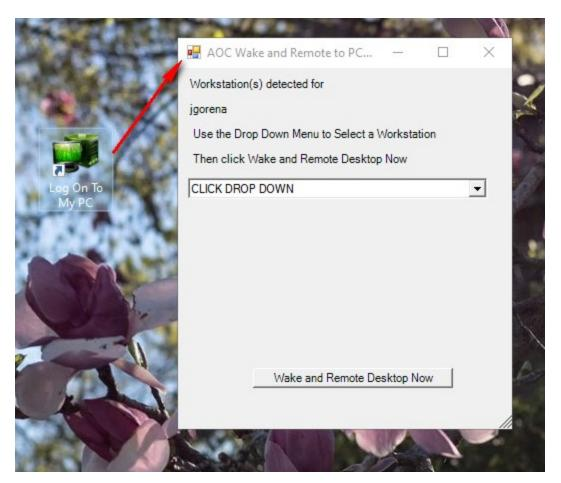
Step 1. Via a browser access telework.aoc.gov



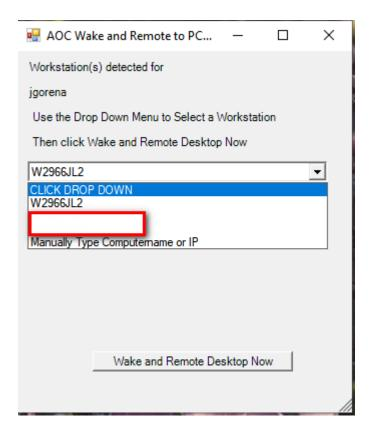
Step 2. Authenticate using your smart card and open a session by clicking the "AOC Windows 10 Standard"



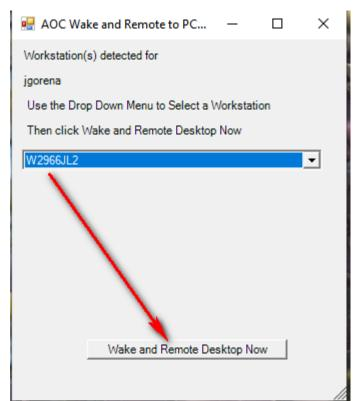
3. Once you are in the virtual desktop, look for the **"Log On To MyPC"** icon and run the application to wake up your workstation located at AOC



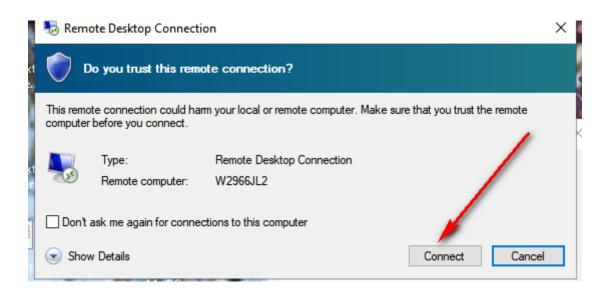
from the drop down option choose your workstation name and click on **"wake and remote Desktop now"**



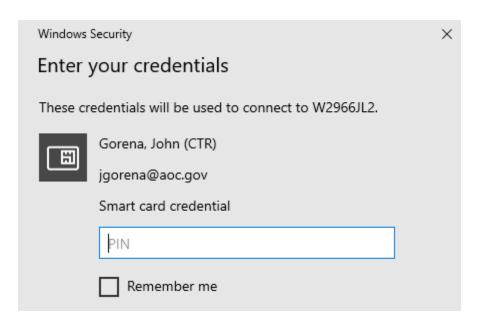
choose your workstation



Press "Wake an Remote Desktop Now", the application will send a signal to wake up your workstation and and RDP window will show, press connect



and enter your PIN number



ANALYST CONTENT

MicroStation or Bluebeam is not installed in the AOC Windows 10 Standard Virtual Desktop due the application takes lot CPU resources and needs a high definition video card that is not installed in the in the visualize hardware environment hosting the the VDA's. Therefore if a user needs access to their workstation where the application is loaded they will have to Remote access to their workstation.